

### PRIVATE EQUITY CAREER NEWS

# PE Webinar: Gearing up for the Next Deal Boom

#### **Featured Speakers:**

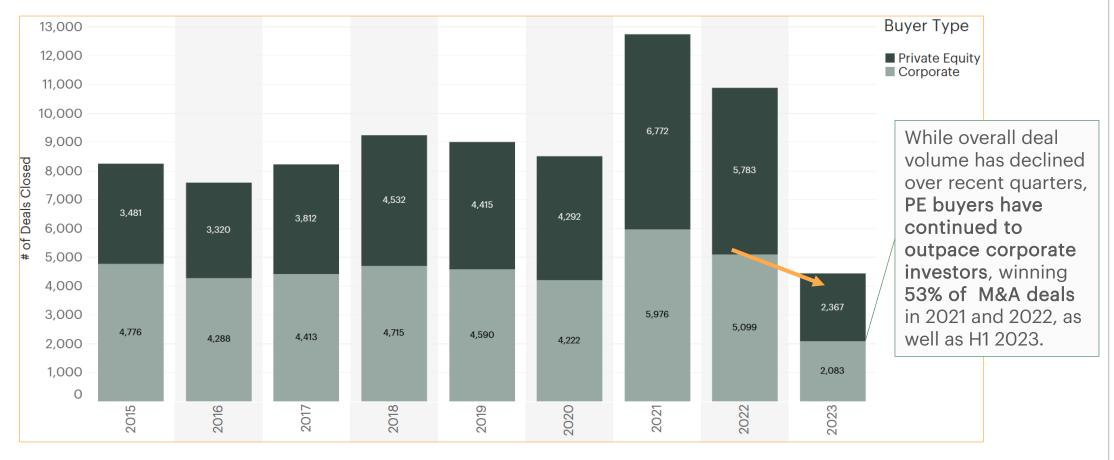
Tom Aronson, Vice Chairman and Head of Originations, **Monroe Capital** Nadim Malik, Founder & CEO, **SPS by Bain & Co.**Don McDonough, Managing Director-Business Development, **GTCR**Jeff Pranaitis, Managing Director, **Stifel** 

**Moderator**: David M. Toll, Publisher, *Private Equity Career News* 



## State of the Market: PE vs. M&A Activity

### Annual M&A Deal Volume – by Buyer Type



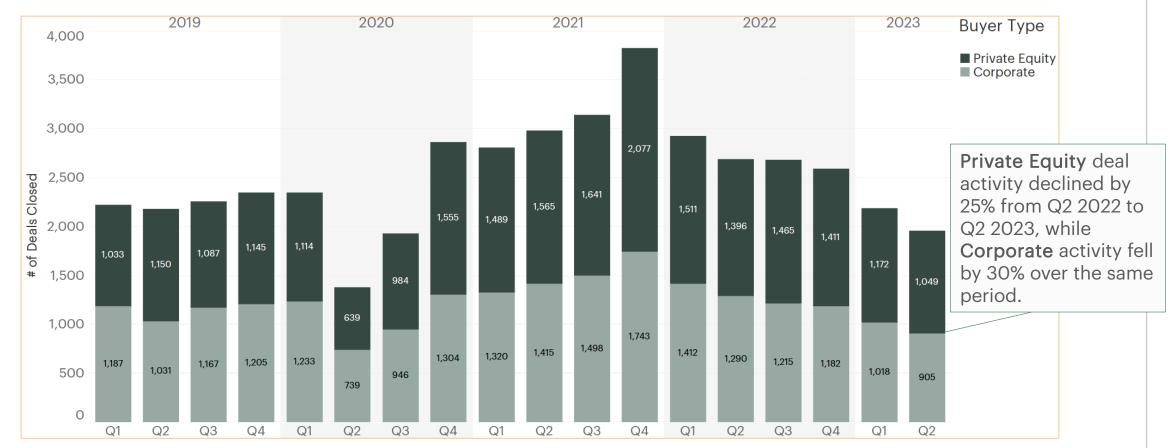
#### Footnotes

1 - Deals Closed across all industries, 10+ MM EV, based in North America, with private equity or strategic investors.



## State of the Market: PE vs. M&A Activity

### Quarterly M&A Deal Volume – by Buyer Type



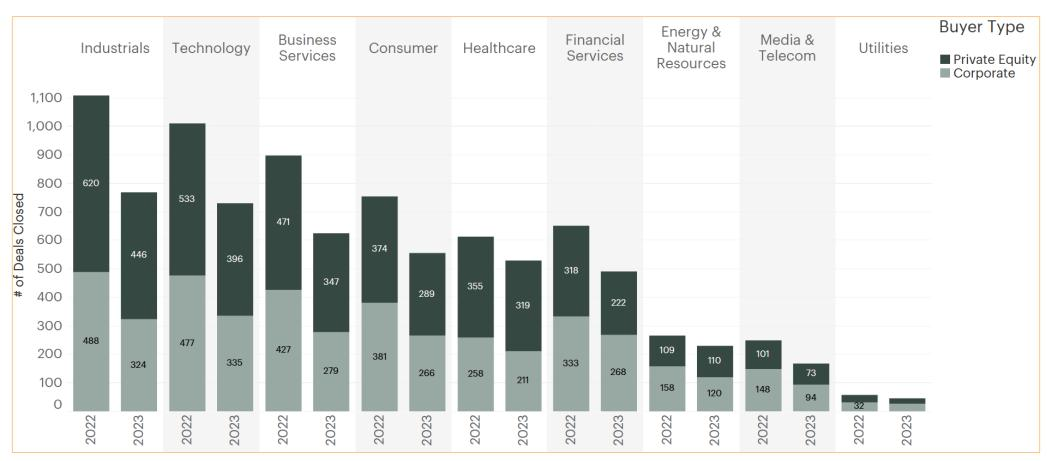
#### Footnotes

1 - Deals Closed across all industries, 10+ MM EV, based in North America, with private equity or strategic investors.



## State of the Market: PE vs. M&A Activity

### PE vs. Corporate – 1H Deal Volume by Buyer type

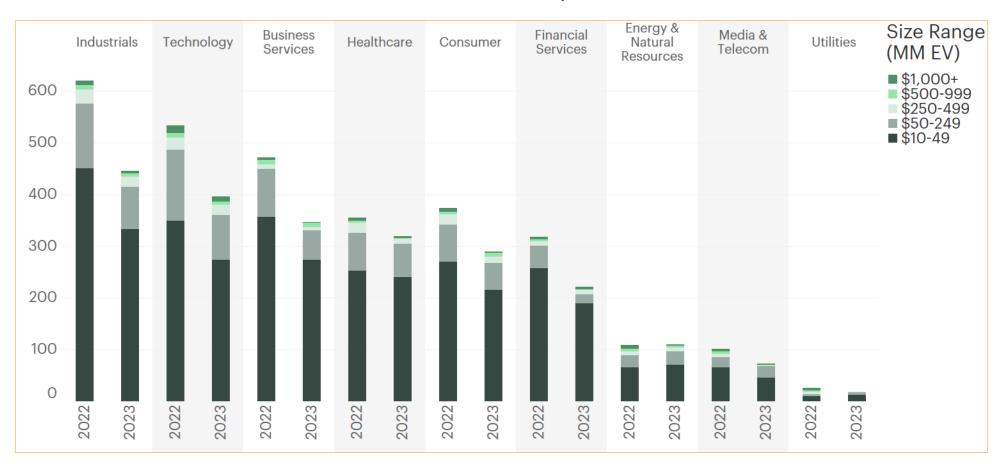


#### Footnotes

1 - Deals Closed by sector and size range, all sizes and types, comparing deal volume by PE and corporate buyers, 1H 2022 vs. 1H 2023.



### 1H Sector Overview by Size - YoY

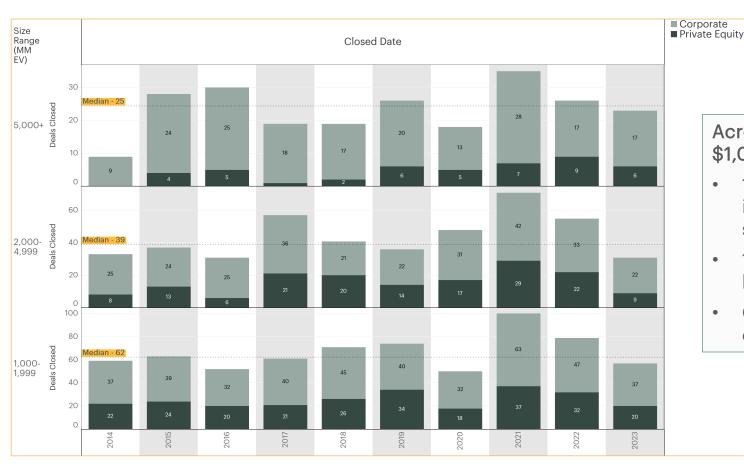


#### Footnotes

1 - Deals Closed by PE buyers only, all types, comparing Deal Size by Sector in 1H 2022 vs. 1H 2023.



### 1H Deal Volume by Size and Buyer Type - YoY



### Across all EV ranges above \$1,000MM:

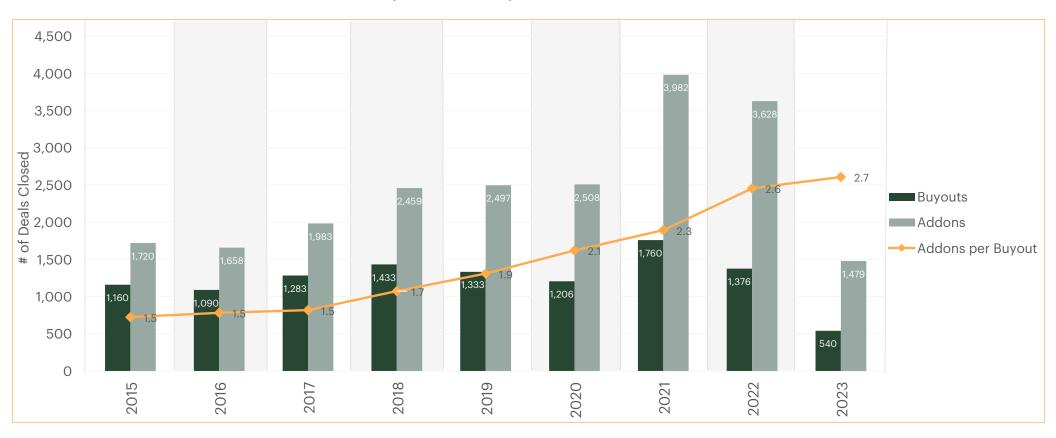
- 1H deal volume has declined in each consecutive year since 2021.
- 1H 2023 deal activity was below the historical median.
- Corporate activity has outpaced PE buyers.

#### Footnotes

1 - Deals Closed across all industries, \$1,000MM - \$5,000MM+ EV, in 1H from 2018-2023, with private equity or strategic investors.



### YoY Sponsor Buyouts vs. Add-ons

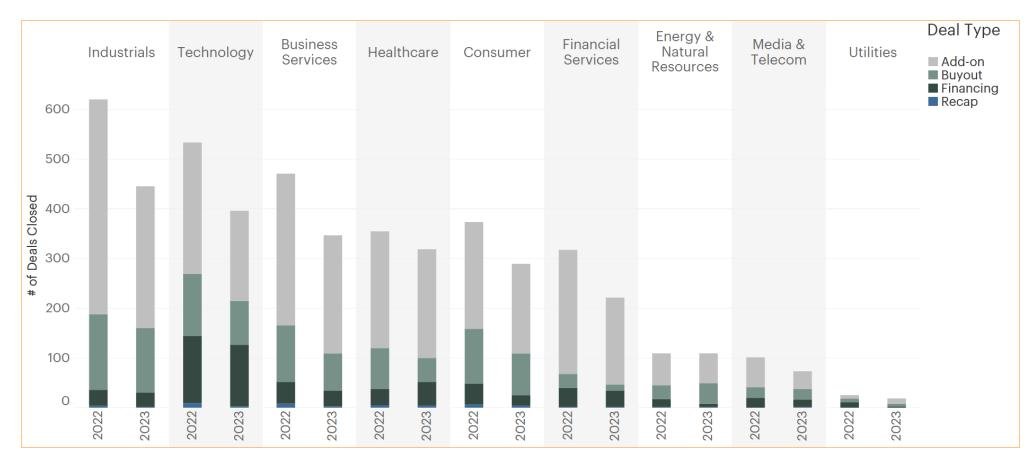


#### Footnotes

1 - New platforms and add-ons, all industries, 10+ MM EV, based in North America, with private equity buyers.



### 1H Sector Overview by Deal Type - YoY



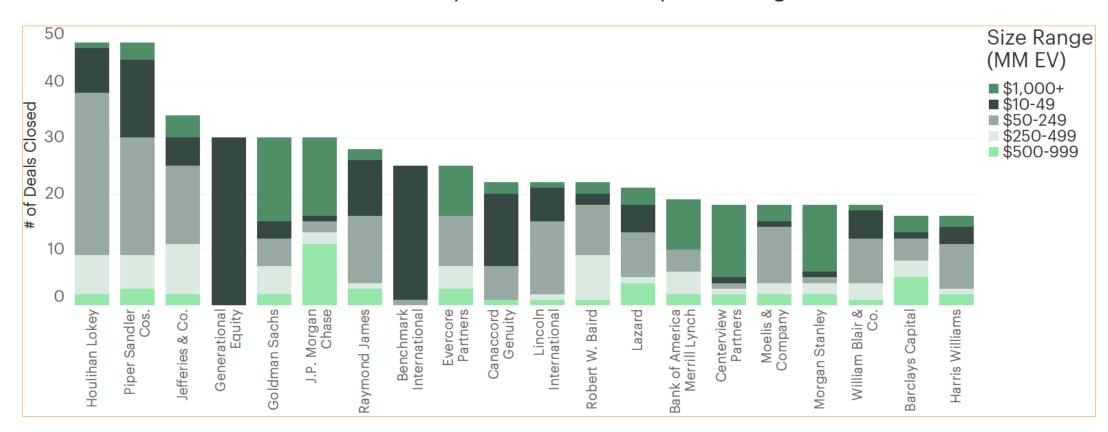
#### Footnotes

1 - Deals Closed by PE buyers only, all sizes, comparing Deal Type by Sector in 1H 2022 vs. 1H 2023.



## 2023 Intermediary Breakdown

H1 2023 - Top Intermediaries by Size Range



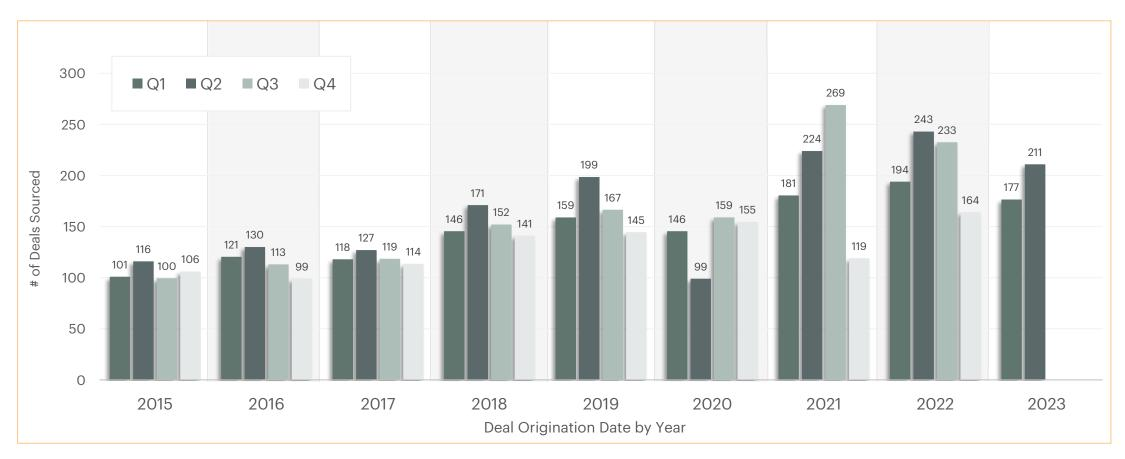
#### Footnotes

1 - Top 20 Sell-Side Intermediaries advising on Deals Closed by PE and corporate buyers, by Deal Size in H1 2023.



### State of the Market: PE Dealflow

### Median Sponsor Deal Flow - by Quarter



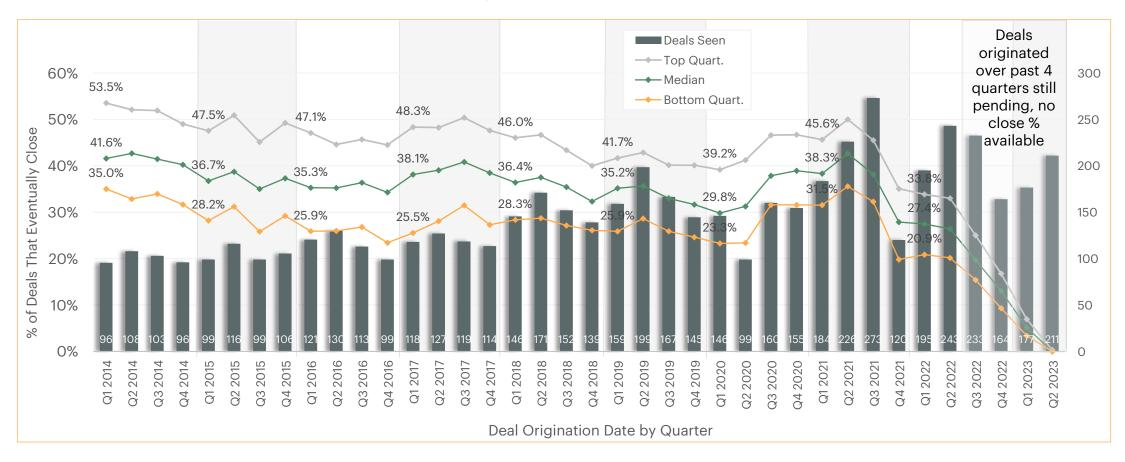
#### Footnotes

1 - Median # of Deals Originated in Q1, Q2, Q3, and Q4 between 2013-2023, by private equity firms.



## PE Deals Seen vs. Percentage Closed

### Median Deals Originated vs. % Closed – by Quarter

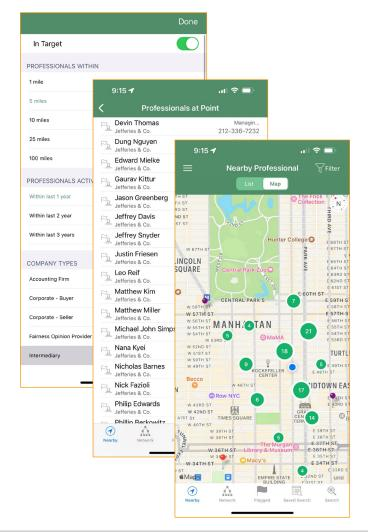


#### Footnotes

1 - Median # of deals originated between 2014-2023 compared to the percentage of deals closed in that period, by private equity firms.



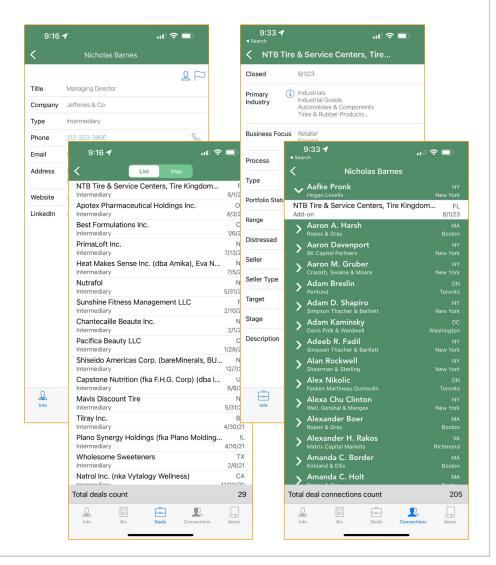
## SPS Mobile App



Professionals to view relevant firms or individuals near you now

Tap to view the full list or zoom in further for **locations**.

Review professionals' firm profiles, bios, deal activity, and deal connections to find warm intros





### Presentation Materials Disclaimer & Usage

SPS by Bain & Co. (SPS) analysis and reports have been prepared for informational and marketing purposes only and are not intended to be used as a complete source of information on any particular company or trend in the industry. SPS accepts no liability in contract, negligence or otherwise for any error or omission in the information, data, or analysis provided by SPS. SPS does not make any representations, warranties or covenants of any kind, express or implied, and shall have no responsibility or liability for the business or other decisions based upon the use of SPS's reports or the results obtained from the use of information and reports provided by SPS, or the analysis or interpretation of content or data used in connection with, resulting from or derived from the use of information or reports provided by SPS.

All materials in this presentation remain the intellectual property of SPS, which grants a limited, personal, non-exclusive, non-transferable, revocable license to access, display, and use such reports and downloadable content for non-commercial purposes only. Any republication of SPS's reports or downloadable content must include proper citation to SPS or be explicitly approved in writing by SPS's authorized personnel prior to republication. All rights not specifically granted herein shall be reserved to SPS.



### PRIVATE EQUITY CAREER NEWS

# PE Webinar: Gearing up for the Next Deal Boom

#### **Featured Speakers:**

Tom Aronson, Vice Chairman and Head of Originations, **Monroe Capital** Nadim Malik, Founder & CEO, **SPS by Bain & Co.**Don McDonough, Managing Director-Business Development, **GTCR**Jeff Pranaitis, Managing Director, **Stifel** 

**Moderator**: David M. Toll, Publisher, *Private Equity Career News*